

Grouse Mountain Lodge
Whitefish, Montana

Get Together

Meeting & Conference Guide





ESCAPE · RELAX · RECONNECT

From official business to well-deserved rewards, it's easy to get together at Grouse Mountain Lodge — a place where groups become one.

Welcome to Northwest Montana and all the warm hospitality that comes with it. Surrounded by dramatic glacier-cut peaks, alpine valleys and pristine lakes, Whitefish, Montana is your ruggedly refreshing getaway from the everyday. Forged in the pioneering spirit of yesteryear, this is your year-round destination for recreation, relaxation and the recharged productivity it creates.

Just steps away from Whitefish's historic downtown, Grouse Mountain Lodge gives groups of all sizes the time and space to stretch out and relax. With 144 beautiful guest rooms, 11,000 sq. ft. of event space spread across 9 rooms, and

exceptional on-site food and beverage options, almost anything is possible for groups of up to 300 people.

A substantial list of services and amenities are conveniently close by, including: local shopping and sight-seeing, 36 holes of championship golf, 3000 acres of downhill skiing and snowboarding at Whitefish Mountain Resort, cross-country skiing, mountain biking, whitewater rafting, world-class fishing, and the stunning beauty of Glacier National Park — all of which is only a short walk, hike or drive away. Inside and out, the best memories are waiting for you at Grouse Mountain Lodge.





Taking care is what we do. Our on-site Sales, Event Planning, Hospitality and Culinary Teams will make sure every aspect of your visit is ready when you are. **Contact us at 406.892.2525**

•

THE LODGE

Great events start with the right fit. Grouse Mountain Lodge is purpose-built to comfortably accommodate groups of all sizes and put you in the middle of the best Montana has to offer.

Our doors are open year-round and ready to extend the warmest welcome to one and all. While some of Montana's rugged beauty is reflected indoors, you'll also find all the creature comforts of the modern world to keep you comfortable, connected and content during your stay.

CONFERENCES & EVENTS

- 11,000 sq. ft. of event and meeting space
- 9 event rooms, ranging from the 3,520 sq. ft.
 Continental Divide Room to our intimate
 Wine Room
- Projector screen and audio system in each room
- Lectern, podium/risers, microphones, projectors and additional equipment available for rent
- · Wireless Internet throughout
- Business center, for printer access and smaller workspaces
- Personalized event planning, hospitality, culinary and convention services on-site

ROOMS & CONVENIENCES

- 144 spacious guest rooms of various shapes, sizes, and views — including pet-friendly options
- 170 parking spaces, including room for trailers, busses and RVs
- On-site ATM, ice machine on every floor, selfserve laundry facilities, and gift shop for snacks, sundries, clothing and souvenirs

RELAXATION & RECREATION

- · Fitness center, indoor pool and dry sauna
- · Luxurious outdoor hot tub, open year-round
- Outdoor fire-pit seating area
- Hiking and biking trails, tennis courts, soccer fields and more close by

FOOD & BEVERAGE

- Picturesque lobby with floor-to-ceiling windows, river rock fireplace and casual seating
- Espresso Bar serving locally roasted coffee
- Logan's Bar & Grill with local microbrews, signature cocktails, gourmet creations and casual Montana cuisine
- Outdoor dining service adjacent to Whitefish Lake Golf Course's 18th fairway

GUEST SERVICES & TRANSPORTATION

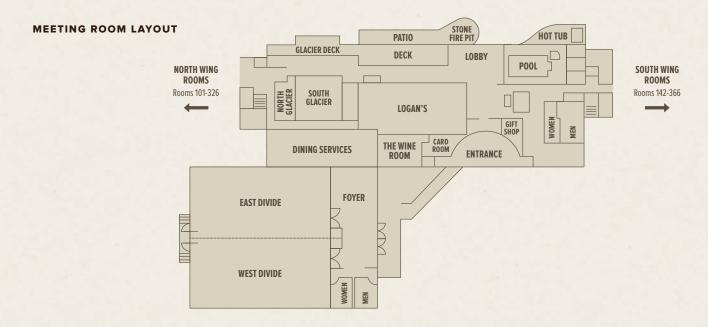
- Concierge
- · Event tickets
- Ski tickets
- Tee times for local golf courses
- Horseback rides
- Equipment rentals
- Glacier National Park adventures
- Transportation bookings, including private group shuttles
- Complimentary shuttle service to downtown Whitefish, Amtrak Station (WFH), Whitefish Mountain Resort, and Glacier Park International Airport (FCA)
- Assistance with virtually any activity in and around Whitefish or the surrounding area



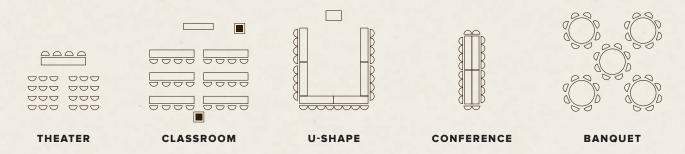
EVENT SPACES

From grand meeting spaces that bring everyone together to quiet breakout spaces for smaller connections, Grouse Mountain Lodge lets you adapt to everyone's needs throughout your stay.

Our nine event and conference spaces range from small rooms to the 300 person, 3,520 sq. ft. Continental Divide — collectively giving you over 11,000 sq. ft. of space for gatherings of all sizes, types and purposes.



SEATING ARRANGEMENTS



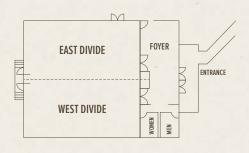
Taking care is what we do. Our on-site Sales, Event Planning, Hospitality and Culinary Teams will make sure every aspect of your visit is ready when you are. **Contact us at 406.892.2525**

•

CONTINENTAL DIVIDE CONFERENCE CENTER

3,520 sq. ft.

As our largest meeting room, The Continental Divide can accommodate 300 people theater-style or 250 people as a banquet. The total space can be divided in two equal parts and incorporate the foyer for additional possibilities. Various configurations offer flexible functionality for corporate/dining divisions and breakout spaces for smaller collaborations. With plenty of room, elegant décor, and a flower garden boardwalk to the main lodge, The Divide is a great space to bring it all together.



Layouts Available:

Theater, Classroom, Banquet, Reception, U-Shape, Conference









CONTINENTAL DIVIDE FOYER

1,035 sq. ft.

Directly attached to the Continental Divide, the foyer offers an additional 1,035 sq. ft. of pre-function space for up to 75 people, and can be booked with or without access to the larger event room.

Layouts Available:

Reception, Registration, Cocktail Reception











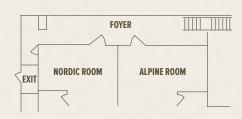




UPPER GLACIER ROOM

1,200 sq. ft.

This charming space provides elevated views of Whitefish Lake Golf Club from its attached foyer. Decorated with wrought iron chandeliers and exposed-beam cathedral ceilings, the Upper Glacier Room provides a distinctly Montana atmosphere for groups of up to 100 people, and can easily be divided into two equal spaces: The Nordic Room and The Alpine Room.



Layouts Available:

Theater, Classroom, Banquet, Reception, U-Shape, Conference







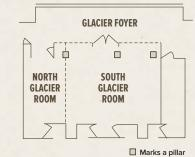
GLACIER ROOM

1,431 sq. ft.

This mid-size space is perfect for smaller events and meetings that are looking for an outdoor connection. Easily divided into two separate spaces, The Glacier Room also includes a foyer, attached deck and outdoor dining area overlooking Whitefish Golf Course, and a large stone fire pit to add some Montana warmth to any gathering.

Layouts Available:

Theater, Classroom, Banquet, Reception, U-Shape, Conference





GLACIER DECK

450 sq. ft.

The Glacier Room's attached deck and outdoor dining area overlooks the 18th fairway of Whitefish Golf Course, and includes a large stone fire pit that offers outdoor event possibilities for up to 50 people.

Layouts Available:

Banquet, Reception, Cocktail Reception







GLACIER FOYER

637 sq. ft.

The Glacier Foyer provides an open, bright space that's perfect to host a registration or opening reception. A bar is available, and it can be combined with the Glacier Room to create a large, open banquet space.

Layouts Available:

Banquet, Reception, Cocktail Reception











THE OUTDOOR PAVILION

3,200 sq. ft.

Available June through September, this naturally wooded setting and adjacent manicured lawn puts you in the middle of Montana's stunning outdoors. Privately located and fully equipped with lighting, sound system and windowed walls that can be rolled up or down for almost any weather change, The Pavilion offers buffet-style dining for up to 250 people.

Layouts Available:

Banquet, Reception









WINE ROOM

30 person capacity

Celebrate the art of winemaking and the preparation and presentation of fine cuisine in Grouse Mountain Lodge's "restaurant for hire." The Wine Room provides comfortable seating for up to 30 people along with personalized service, stylish décor, and fine wines paired with exceptional culinary creations.

Layouts Available:

Conference, U-Shape, Small Table Setups





CARD ROOM

24 person capacity

Perfect for small meetings and groups of up to 24 people, the Card Room provides a casual gathering space and easy food and beverage service from Logan's Bar & Grill next door.

Layouts Available:

Conference, U-Shape, Small Table Setups







LEGEND



Mircophone



Projector



Food & Beverage



Podium/Stage

CONFERENCE SERVICES

From your first conversation with our event team, to the last moment of your closing reception, Grouse Mountain Lodge is proud to offer outstanding service every step of the way. Our dedicated Conference Service Manager is always available to help with every detail of your event, and we welcome any questions, requests or changes you may have during your stay.

HOSPITALITY SUITE

Equipped with a large sitting area, microwave, refrigerator and wet bar, this unique space is perfect as an informal meeting room, speaker ready-room or small gathering area.

MENUS & CATERING

Wake up, recharge and relax throughout the day with great food at Grouse Mountain Lodge. For custom-made adjustments, please contact us as soon as possible and we'll be happy to collaborate on a variety of menus to suit the requirements of your event.





THE PATH TO WHITEFISH

Getting away from it all is much closer and easier than you think. Whitefish is a comfortable plane, train or drive from a number of major cities.

AIR SERVICE

Grouse Mountain Lodge is serviced by Glacier Park International Airport (FCA), which is only a 20-minute drive away. Direct flights are available from Salt Lake City, Minneapolis, Seattle, Denver, and Las Vegas. Seasonal direct flights are also available from Chicago, Atlanta, Oakland, Los Angeles and Portland. Please note: availability may change at any time at the discretion of the airline. Grouse Mountain Lodge also provides complimentary round-trip shuttle service from Glacier Park International Airport.

AMTRAK

Amtrak's Empire Builder arrives daily at the historic Whitefish Train Depot (WFH). The Lodge provides complimentary shuttle service to and from the Whitefish Amtrak Depot, which is only a five-minute

drive away. The arrival/departure times below are approximate, and solely managed by Amtrak.

- From Seattle (eastbound):
 Scheduled arrival at 7:21 A.M.
 Scheduled departure at 7:41 A.M. daily.
- » From Chicago (westbound): Scheduled arrival at 8:56 P.M. Scheduled departure at 9:16 P.M. daily.

BY CAR

Grouse Mountain Lodge is located at 2 Fairway Drive in Whitefish, MT 59937-3119.

» From the intersection of US 93 and Baker Ave, continue on US 93 for 1 mile. The Lodge will be on your left just across the highway from Whitefish Lake Golf Course.





CONTACT US

YOU'RE ALWAYS WELCOME

Getting here is half the fun — especially for us. We look forward to any questions or concerns you may have about your stay. Feel free to contact us anytime about anything before, during or after your visit to Grouse Mountain Lodge.

VOICE: 406.892.2525

WEBSITE: GrouseMountainLodge.com/Meet EMAIL: Meetings@GrouseMountainLodge.com